Lenzie Academy Performing Arts Department

S2 Music Homework



Name:	• • •
-------	-------

Class:....



52 Homework Information



Homework Exercise	Parent / Carer Signature
Ex 1	
Ex 2	
Ex 3	
Ex 4	

A homework help guide is available on the school website for information should you require it.

http://www.lenzieacademy.e-dunbarton.sch.uk

Find the Performing Arts Department web pages and the help guide is saved under 52 Homework Guide.

The following icons are used in this workbook:



= read the information



= writing task to complete

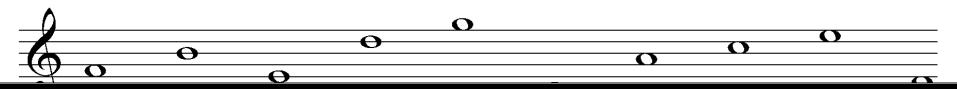
Extension tasks appear at the end of each exercise and are more challenging. Pupils have the option to complete these tasks.

MUSIC HOMEWORK SHOULD ALWAYS BE COMPLETED IN PENCIL.

Homework EXERCISE 1: MUSIC REVISION

You may wish to revise the S1 Homework / Helpguide on the website if you find these tasks difficult.

TASK: Name the following notes by adding the letter underneath each note.



TASK: Complete the missing information in the table below.


0		4 beats
	Minim	
	Crotchet	1 beat
		½ a beat

Extension Task:

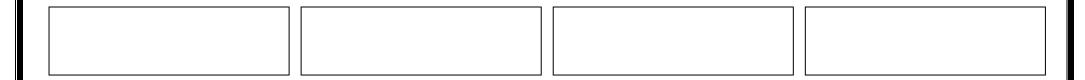
On a separate piece of a paper, design a worksheet that a member of your class could complete based on treble clef note names and note values.

Homework EXERCISE 2: REPETITION

<u>TASK:</u> Copy out the following bar of music to give an example of REPETITION. You only need to copy the notes, not the treble clef and time signature.



<u>TASK:</u> Create your own RHYTHMIC OSTINATO by creating 4 bars of the <u>same rhythm</u>. Your OSTINATO should have 4 beats in the bar - re-read exercise 1 to revise your note values if you are unsure.



<u>Extension Task:</u> Add note names to your OSTINATO and turn it into a MELODIC OSTINATO. Could you add a chord to match your MELODIC OSTINATO too.....?

You are going to choose an artist/band you like from 1950-present day and <u>create a poster</u> detailing the following information:

Structure:



- Style background a paragraph of information about the style of music they perform.
- Background information about the artist/band (awards, albums, interesting facts)
- <u>Music</u> name at least 3 songs they have released and comment on the instrumentation used, concepts that feature in the music. (RIFF, FINGER PICKING, STRUMMING, BACKING VOCALS, SOLO, ACCOMPANIED, SYNTHESISER, DRUM FILL, DISTORTION, BEATS IN A BAR, UNISON, HARMONY)

If you require poster paper, please see your teacher.





• Name the notes (C, D, G etc)

• Complete the note underneath the "missing note!"

• Circle a Crotchet.

• Draw a box around a Quaver.

Extension Task: Can you add chords to the above melody choosing from the following options:

G = GBD

C = C E G

D = D F # A

