

Combined application form for Free School Meals and School Clothing Grant – Support Guide

Free School Meals are provided to all pupils whose parents/carers/guardians get one of the following benefits:

- Income Support
- Job Seeker's Allowance Income Based
- Employment and Support Allowance Income Based
- Universal Credit with a monthly earned income of no more than £796
- Child Tax Credit only (i.e. not with Working Tax Credit) with an income of less than £19,995
- Both Child and Working Tax Credit with an income of up to £9,552
- Support Under Part VI of the Immigration and Asylum Act 1999

School Clothing Grants will be paid to parents/carers whose children attend a school managed by the East Dunbartonshire Council and who get one of the following benefits:

- Income Support
- Job Seeker's Allowance Income Based
- Employment and Support Allowance Income Based
- Universal Credit with a monthly earned income of no more than £796
- Child Tax Credit only (i.e. not with Working Tax Credit) with an income of less than £19,995
- Both Child and Working Tax Credit with an income between £9,552 and £19,995
- Support Under Part VI of the Immigration and Asylum Act 1999
- Housing Benefit and/or Council Tax Reduction (please note this is not a discount)

Eligible pupils attending Secondary School will receive £150 (Session 2024-25).

Accessing the application form

Before you begin your application, make sure you have the following details to hand:

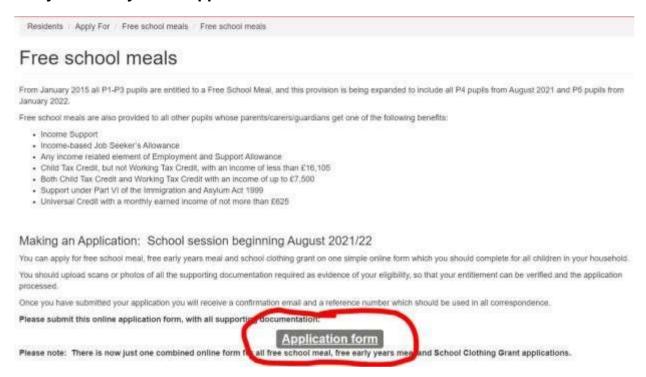
- Your EDC log in details only needed if you already have an online account (you can complete your application without an online account)
- Your personal details including your National Insurance Number
- Proof of your benefit entitlement you will need an electronic copy or photograph of this

 Your bank account details – bank address, post code, sort code and account number

Beginning your application

Click on the following link to take you directly to the EDC online application form https://www.eastdunbarton.gov.uk/residents/schools-and-learning/grants/school-clothing-grant

If you already have an online account with EDC, you can log into this here before continuing on to your application form. Please note, an account is <u>not</u> required in order to complete your application. Click the grey 'Application form' button to take you directly to the application form.



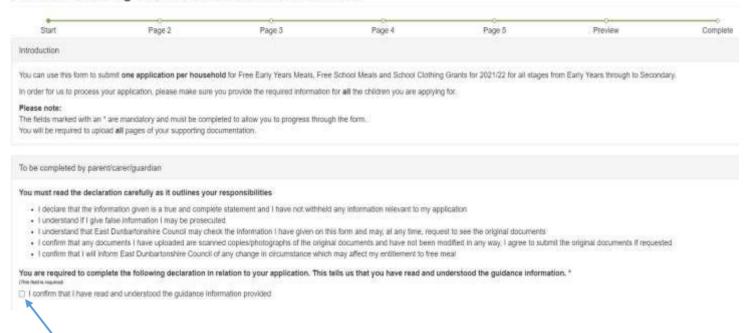
Please be aware, you can only submit one application per household, so it's important that you haven't already submitted an application.

You can add multiple children to your application, but it's important that each child is only included in one application. For example, if a child's parents have separated, the parents must agree between them on who will claim Free School Meals and School Clothing Grant on behalf of the child.

Section 1 - Start

The first page of your application will look like this.

School Clothing Grants & Free Meals 2021/22



Please read the full declaration details and accept the declaration in relation to your application. You should then hit the 'Next page' link at the bottom left of the page.

Page 2 - Your details

Enter in your own details as the parent/carer/guardian making the application. You will need to enter the following details:

- Full name
- Home address, including post code
- Mobile phone number
- Email address
- Date of birth
- National Insurance Number
- Your relationship to the child on the claim (parent, carer or guardian)

You will be unable to proceed with your application without all of these details. Please ensure you have these to hand before you begin filling in the application form.

Please note, if you are applying with a partner, you will be required to submit their name and National Insurance Number. By partner, EDC mean a person you are married to or a person you live with as if you are married to them, or a civil partner or a person you live with as if you are civil partners.

Page 3 - Child's details

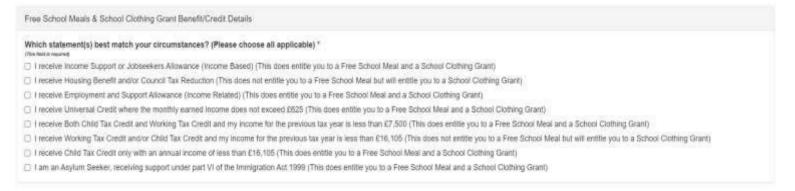
You must input the following

details for your child:

- Full name
- Address
- · Date of birth
- Type of application Free School Meals, School Clothing Grant or Free School Meals & School Clothing Grant
- Name of your child's school (Lenzie Academy)
- School stage (S1-S6)

You will be required to submit this information for all children that you wish to add to your application.

At this stage, you will also be required to give information about your circumstances to show that you are eligible to make this application:



You can select more than one statement in order to best represent your personal circumstances.

Page 4 - Proof of entitlement

For this section, please ensure that you have a copy of your most recent benefit award letter as you are required to upload a copy of this:



If you do not have an electronic copy of your letter and you are completing your application using a smartphone, you can take a picture of your award letter and upload this here.

Page 5 - Bank details You

will need the following information:

- Bank name (e.g. Bank of Scotland, Virgin Money, etc.)
- Branch address, including post code
- Sort code
- Account number

If you are applying for a School Clothing Grant, this money will be paid directly into your bank account.

If you have any questions about your application, or are having any problems completing this, please contact the school office who will put you in contact with the Acting Principal Teacher of Pupil Equity.